RINGERS—C-TYPE MAINTENANCE

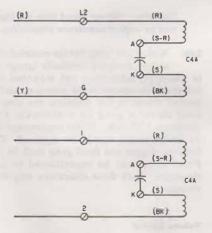
1. GENERAL

- 1.001 This addendum supplements Section 501-250-303. Issue 3.
- 1.002 This addendum is issued to:
 - Add information in the C4B ringer
 - Add Fig. 7.

1. GENERAL

The following change applies to Part 1 of this section:

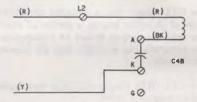
(a) 1.07—added

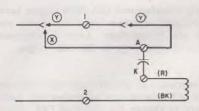


A. TYPICAL WIRING

(b) Fig. 7-added

1.07 When tests or inspection in this section call for replacement of a C4A ringer, use either a C4A or C4B except at station requiring tip party identification, in which case a C4A must be used. The ringers are identical except the C4B does not have the slate and slate-red leads, which may require wiring charges. Fig. 7 shows typical connections and suggested changes.





- X MOVE LEAD IF LENGTH IS SUFFICIENT
- Y SUBSTITUTE STRAP IF REQUIRED

B. SUGGESTED WIRING

Fig. 7—Wiring Arrangements With C4-Type Ringer

© American Telephone and Telegraph Company, 1970
Printed in U.S.A.

28