SERVICE

1702D TELEPHONE SETS

1. GENERAL

1.01 Reissued to revise Fig. 5.

TABLE A

POLARITY GUARD CONNECTIONS (D-180229 Kit of Parts)

WIRE OR LEAD	COLOR	REMOVE FROM	CONNECT TO	
			NET.	TERM. BLOCK*
Line Switch	BR	С		4
Dial	BK	RR		3
D-180229 Polarity Guard	R BK G W		RR C	3 4

^{*} Component of message waiting lamp assembly located between dial mounting brackets. Use screws from terminal board in D-180229 Kit of Parts.

Note: Terminal board and retainer furnished with D-180229 Kit of Parts are not used on sets equipped with message waiting feature. Install polarity guard only when specified by local instructions for end-to-end signaling.

LEAD AT K OF NETWORK. INSULATE AND STORE.

3. SET WIRED FOR BRIDGED SERVICE.

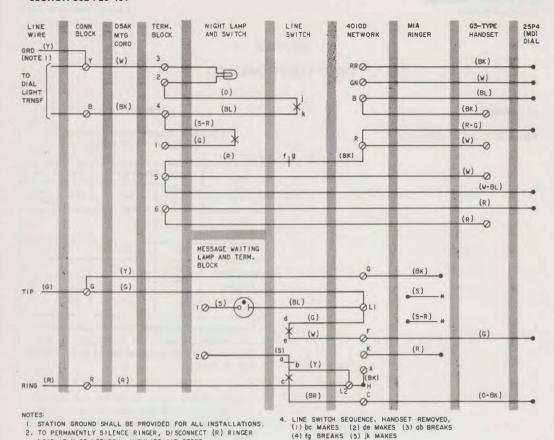
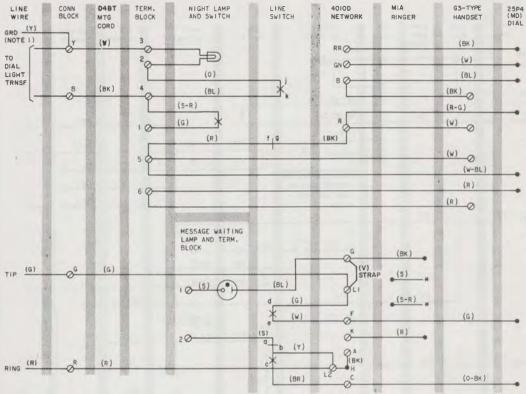


Fig. 1—1702D(MD) Telephone Set Connections With 25P4(MD) Dial, Using D5AK Mounting Cord

* INSULATED AND STORED



NOTES:

I. STATION GROUND SHALL BE PROVIDED FOR ALL INSTALLATIONS.

2. TO PERMANENTLY SILENCE RINGER, DISCONNECT (R) RINGER

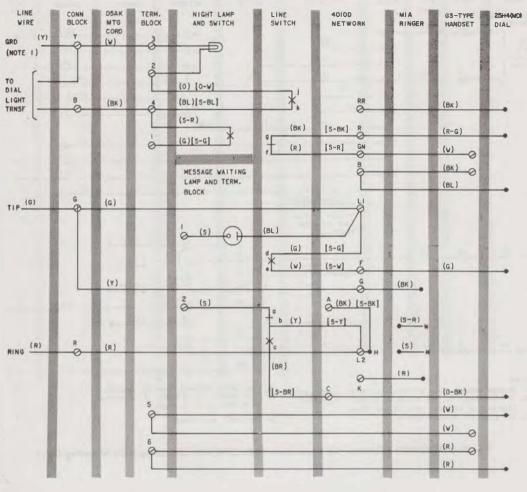
LEAD AT K OF NETWORK. INSULATE AND STORE.

3. SET WIRED FOR BRIDGED SERVICE.

4. LINE SWITCH SEQUENCE, HANDSET REMOVED, (1) bc MAKES (2) de MAKES (3) ab BREAKS (4) fg BREAKS (5) jk MAKES

* INSULATED AND STORED

Fig. 2-\$1702D(MD) Telephone Set Connections With 25P4(MD) Dial, Using D4BT Mounting Cord



NOTES:

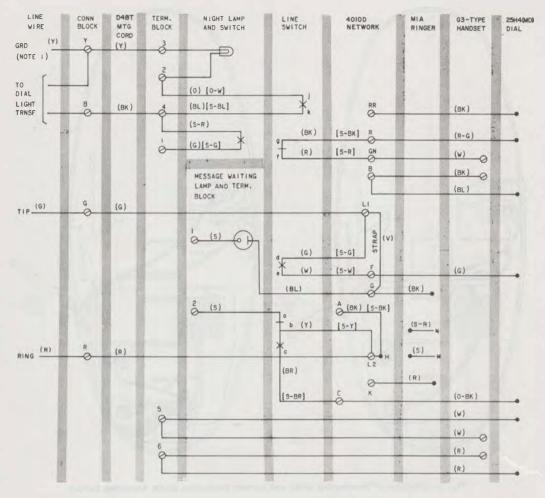
- I. STATION GROUND SHALL BE PROVIDED FOR ALL INSTALLATIONS.
- 2. TO PERMANENTLY SILENCE RINGER, DISCONNECT (R) RINGER LEAD AT & OF NETWORK, INSULATE AND STORE.
- 3. SET WIRED FOR BRIDGED SERVICE.
- 4 LINE SWITCH SEQUENCE, HANDSET REMOVED.
 (1) bc MAKES (3) db BREAKS (5) jk MAKES
 - (2) de MAKES (4) gf BREAKS

Fig. 3—1702D(MD) Telephone Set Connections With 25H4(MD) Dial, Using D5AK Mounting Cord

* INSULATED AND STORED

) CURRENT COLOR CODE

MD COLOR CODE



NOTES:

- 1. STATION GROUND SHALL BE PROVIDED FOR ALL INSTALLATIONS.
- AT K OF NETWORK, INSULATE AND STORE.
- 3. SET WIRED FOR BRIDGED SERVICE.
- LINE SWITCH SEQUENCE, HANDSET REMOVED.

 (1) bc MAKES (3) ob BREAKS (5) jk MAKES

 (2) de MAKES (4) gf BREAKS

Fig. 4—\$1702D(MD) Telephone Set Connections With 25H4(MD) Dial, Using D4BT Mounting Cord\$

INSULATED AND STORED

() CURRENT COLOR CODE

MD COLOR CODE

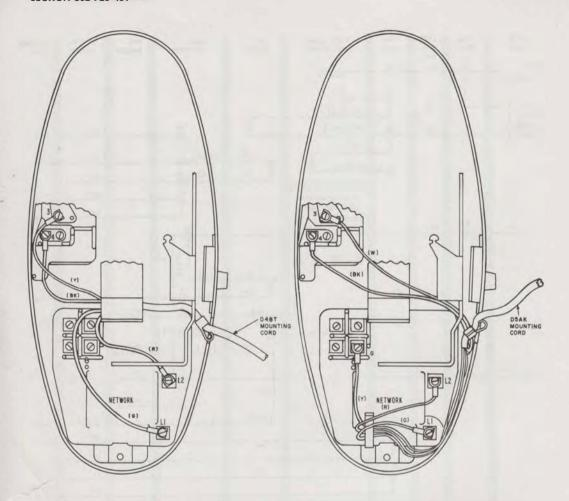


Fig. 5—Method of Terminating D4BT and Current Production D5AK Mounting Cords