## REFERENCE

# 503B, 503C, 503CM, AND 513B TELEPHONE SETS

#### 1. GENERAL

- 1.01 This section provides identification and connection information for the 503B (MD), 503C (MD), 503CM, and 513B (MD) telephone sets.
- 1.02 This section is reissued to:
  - Revise Fig. 4

### 2. IDENTIFICATION

- 2.01 These telephone sets are desk sets intended for use in conjunction with other equipment to provide DATA-PHONE® data communications service.
- 2.02 With the exclusion key operated (up position), the 503B telephone set can be used with the J1D402B data set to provide data service. With the exclusion key nonoperated (normal position) the set provides regular telephone service. Fig. 2 provides connection information on the 503B telephone set.
- The 503C and 503CM telephone set is used 2.03 in Data Access Arrangements (DAA) where cutomer-owned equipment is connected to the DDD network through a coupler. With the exclusion key nonoperated (normal position) the 503CM telephone set may be used with the J1D402B data set to provide data service with monitoring of computer-generated voice replies. With the exclusion key operated (up position), the set provides regular telephone service. To deactivate monitoring feature, see Fig. 4. The 503C telephone set may be used with the J1D402B data set with the exclusion key operated (up position). With the exclusion key nonoperated (normal position) the set provides regular telephone service.

**Note:** The relationship of features to exclusion key differs in the 503C and 503CM telephone sets.

- 2.04 Fig. 3 and 4 provide connection information on the 503C and 503CM telephone sets. The 503CM is a modular set which is shipped with a G15A handset but without H4DU handset cord and the D8AA mounting cord, which must be ordered separately.
- 2.05 The mounting cord of the 513B telephone set plugs directly into the J1D401F data set. Operation of the exclusion key (left plunger) transfers the set from the voice mode to the data mode. It is also equipped with a test key which converts the set to the test mode and test lamp which illuminates when the test mode is operating. Fig. 5 provides connection information on the 513B telephone set.
- 2.06 For application of these telephone sets, refer to Division 590.




Fig. 1—503B (MD), 503C (MD), or 513B (MD)
Telephone Set

#### NOTICE

Not for use or disclosure outside the Bell System except under written agreement

TABLE A
REPLACEABLE COMPONENTS (NOTE)

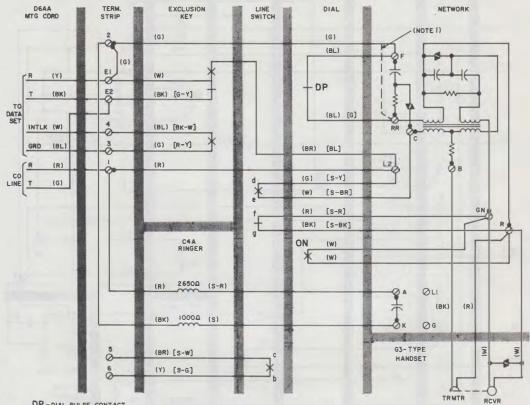
TEL	HANDSET	DIAL	RINGER	HOUSING ASSY	MTG CORD	HANDSET CORD	LAMP	MTG CORD SET JACK	CORD SET
503B-61 (MD)	G3A6-61	9C-61 or 9CA-61	C4A	818049611 (P-80D961)	D6 AA-87	H4CJ or H4CL	52A	4	
503C-61 (MD)	G3A6-61	9C-61 or 9CA-61	H1B (P-80D	818 <b>0</b> 49611 (P-80D961)		H4CJ or H4CL			
503CM-61	G15A-61	9CA-61		841023823	D8AA-87	H4DU-61		641D	616D
513B-61 (MD)	G3A6-61	9C-61 or 9CA-61	C4A	818815615 (P-88A561)	D10H-87	H4CJ or H4CL			

Note: These sets are available in light gray (-61) only.

♦ TABLE B ♦

TO PROVIDE DATA SET CONTROL WITH
EXCLUSION KEY OPERATED (503CM ONLY)

1510	201.00	REMOVE FR	MO	CONNECT TO		
LEAD	COLOR	TERM. BOARD	NET.	TERM. BOARD	NET.	
	R	J. F. 1	L2	E2		
	S	E2	-		L2	
Exclusion Key	BR	1			GN	
Arriva de	0		GN	1	711	
641D Jack	O-W	8		7		



DP - DIAL PULSE CONTACT

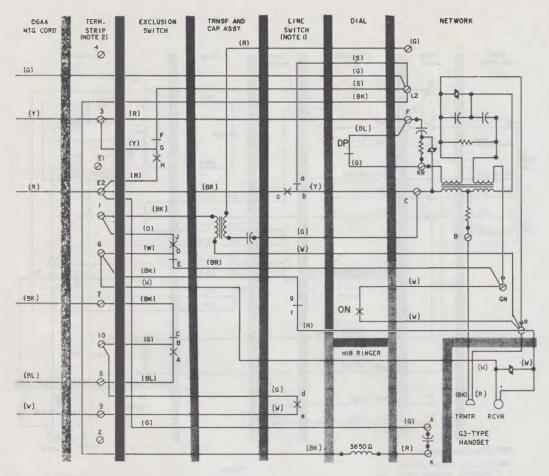
ON - DIAL OFF-NORMAL CONTACT

- ( ) INDICATES CURRENT COLOR CODE.
- [ ] INDICATES MD COLOR CODE.

#### NOTES:

- I. GREEN LEAD IS CONNECTED TO F TERMINAL IN DIAL SETS AND TO RR TERMINAL IN MANUAL SETS. 2. LINE SWITCH SEQUENCE, HANDSET REMOVED:
- (1)bc MAKES (2)de MAKES (3)gf BREAKS
  3. TO SILENCE RINGER FOR ALL CLASSES OF SERVICE REFER TO APPROPRIATE SECTION IN DIVISION 501.

Fig. 2-503B (MD) Telephone Set, Connections



DP-DIAL PULSE CONTACTS ON-DIAL OFF HORMAL CONTACTS

- LINE SWITCH SEQUENCE, OFF-HOOK:
  - . bc MAKES
  - . de MAKES

  - db BREAKS fg BREAKS

2. FOR MONITORING WITH EXCLUSION SWITCH OPERATED, MOVE (R) LEAD FROM TERMINAL G TO TERMINAL L2.

Fig. 3-503C (MD) Telephone Set, Connections

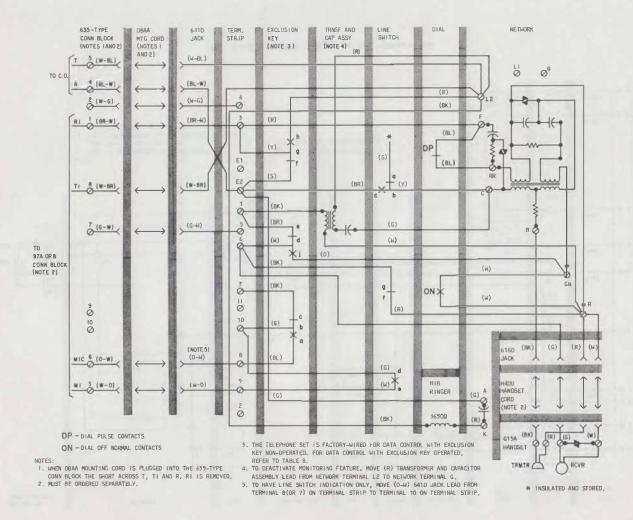


Fig. 4—♦503CM Telephone Set, Connections

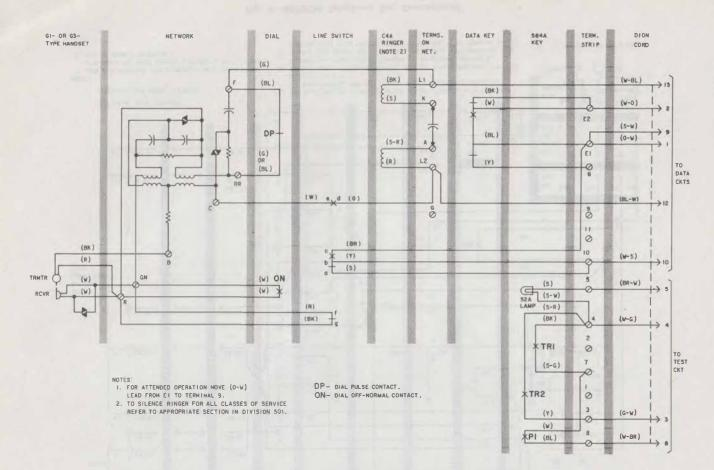


Fig. 5—513B (MD) Telephone Set, Connections