# AMPLIFIERS

# 151-, 241-, AND 242-TYPE

### **IDENTIFICATION**

#### 1. GENERAL

1.01 The 151-type, 241A (MD), and 242B amplifiers are single-stage transistor circuits (Fig. 1, 2, and 4). The 241B amplifier is a two-stage bipolar transistor circuit (Fig. 3). Circuits consist of inductors, diodes, transistors, capacitors, and resistors. The components are mounted on printed circuit boards. In the case of the 151-type amplifier the components are housed in a metal can. The 151D, 151E, 241A, 242A, and 242B amplifier circuits include polarity guards. The 241B amplifier is not polarity sensitive and does not require a polarity guard. The guard insures proper polarity of the supply voltage for the transistor portion of the amplifier. The 241B has a diode surge protector.

- 1.02 This section is reissued to:
  - Show amplifiers 151B, D, and E rated A&M Only
  - Add capacitor to amplifier 241B (Fig. 3).
- 1.03 The 241B amplifier is recommended. The 151A, 151C, 241A, and 242A amplifiers are rated MD. The 151B, D, and E amplifiers are rated A&M Only.

#### 2. IDENTIFICATION

# Purpose

2.01 The 151-type amplifiers provide amplification for long loop operation, impaired hearing,

and noisy locations. The 241- and 242-type are used in telephone sets designed for headset/handset operation to increase transmitter output when using an operator's headset.

## **Ordering Guide**

- 2.02 Order as:
  - Amplifier-151B, D, E, F
  - Amplifier-241B
  - Amplifier-242B

### **Design Features**

2.03 Refer to Table A.

#### **Application**

2.04 Refer to Table B.

### 3. CONNECTIONS

- 3.01 ♦When the 241B amplifier is used in conjunction with the 425-type network, terminal 4 of the amplifier should always be connected to network terminal R, and terminal 1 of the amplifier should always be connected to network terminal B.◆
- **3.02** For other connection information refer to appropriate telephone set section.

#### NOTICE

Not for use or disclosure outside the Bell System except under written agreement

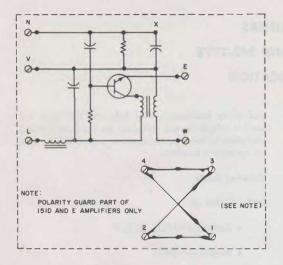


Fig. 1—151-Type Amplifier and Polarity Guard,
Schematic

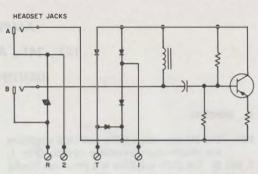


Fig. 4—242B Amplifier Schematic

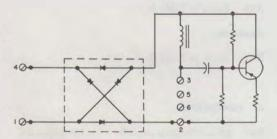


Fig. 2—241A (MD) Amplifier Schematic

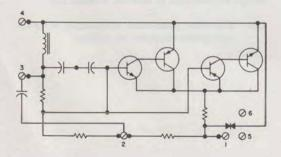


Fig. 3-4241B Amplifier Schematic

Page 2

TABLE A DESIGN FEATURES

| DESIGN FEATURE  | AMPLIFIER TYPE |                |               |
|---|----------------|----------------|---------------|
| DESIGN PEATORE  | 151            | 241            | 242           |
| Equipped with jacks arranged<br>for 289-type, 396A or 464-<br>type plugs  |                |                | A,<br>B       |
| Equipped with polarity guard  | D<br>and<br>E  | A              | A<br>and<br>B |
| Designed for use with 52-, 53-,<br>60-, 61-, or KS-type head tele-<br>phone sets to amplify output<br>of the transmitter unit |                | A*<br>and<br>B | A and B       |
| Designed for use with the 292A operator's receive amplifier   |                | В              |               |
| Designed for use with jack-<br>equipped telephone sets except<br>card dialers   |                | A<br>and<br>B  |               |

<sup>\*</sup> Do not use the 241A with 60- or 61-type headsets on long loops (over 1200 ohms).

♦TABLE B♦
APPLICATION

| 400110471041  | AMPLIFIER TYPE |                 |               |  |
|---|----------------|-----------------|---------------|--|
| APPLICATION   | 151            | 241             | 242           |  |
| 500-, 560-, 630-, and 2600-type telephone sets                                  |                | В               |               |  |
| 532-, 533-, and 536-type tele-<br>phone sets                                    | В•             | В               |               |  |
| 636A1, 638A1, and 639A1<br>telephone sets                                       | D.             | В               |               |  |
| 610B1 and 610B2 telephone sets  | E *            | В               |               |  |
| 663-, 664-, 1663-, 1664-, 2663-,<br>and 2664-type telephone sets                |                |                 | A<br>and<br>B |  |
| 507-, 509-, 557-, and 559-type<br>telephone sets                                | F              |                 |               |  |
| 636-, 637-, 638-, 639-, 1636-,<br>1637-, 1638-, and 1639-type<br>telephone sets |                | A<br>(MD),<br>B |               |  |

<sup>\* (</sup>A&M Only)